# **LRSS**





**LUMA RESOURCES SOLAR SHINGLE (LRSS)** 

A solar shingle designed for steep sloped roofing applications. The polycrystalline photovoltaic tempered glass module is adhered to a custom formed metal shingle. A premium plastic edge protector surrounds the glass to provide added durability. The junction box located on the back is positioned in the center of the shingle, allowing equal length wires to run in either direction.

# **LRSS: QUALIFICATIONS**

<ul> <li>UL 1703 Certified (Canada/ USA Listed)</li> </ul>	<ul> <li>Size: L 54.37 x W 15.62 x H 2 inches</li> </ul>	
CEC Certified	• Size: L 138.61 x W 39.68 x H 5.08 cm	
Miami-Dade County NOA (in process)	• Weight: 19.8 Lbs 9 kg	

Electrical Performance under Standard Test Conditions (STC)					
60 W	Max System Voltage	DC 600 V			
8.08 V	Temperature Coefficient of Voc	-0.34% /°C			
7.55 A	Temperature Coefficient of Isc	0.09% /℃			
9.80 V	Power Temperature Coefficient	-0.37% /°C			
8.11 A	Power Tolerance Range	+/ - 3%			
15 amp					
-					
16	• Strings	2 of 8			
	MC Connectors				
	60 W 8.08 V 7.55 A 9.80 V 8.11 A 15 amp	60 W Max System Voltage  8.08 V Temperature Coefficient of Voc  7.55 A Temperature Coefficient of Isc  9.80 V Power Temperature Coefficient  8.11 A Power Tolerance Range  16 Strings			

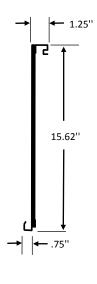
# **METAL SHINGLE QUALIFICATIONS: (MMS125)**

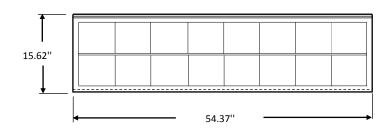
Made from metal that maximizes energy efficiency and displays a beautiful color finish Metal shingle that the solar laminate is mounted to: (MMS125)

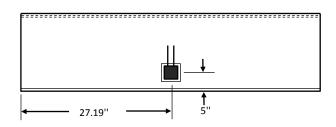
UL Listed Fire Test Class	s A (ANSI/UL 790) R25847
---------------------------	--------------------------

Metal: 24 ga Galvalume coated steel sheet	Paint: Valspar Fluropo	n <b>SR</b>
• Size: L 54.37 x W 15.62 x H 2 inches	Weight: 7.5 Lbs	3.4 Kg
Size: L 138.61 x W 39.68 x H 5.08 cm		

PHYSICAL SPECIFICATIONS LRSS







# **LIMITED WARRANTY**

# **Product warranty**

- 5 Year Limited warranty on materials and workmanship.
- 25 Year on Power Output.

# Manufacturer's power warranty:

- Coverage on power degredation greater than 90% for 10 years.
- Coverage on power degredation greater than 80% for 25 years.

# The warranties do not cover damages due to:

- Malfunctions or service failures caused by obvious abuse or misuse.
- Power failure surges, lightning, fire, flooding, etc...
- Action of third parties and other events or accidents beyond reasonable control and not occurring under normal operating conditions.



LUMA Resources,LLC., 2691 Leach Rd. Rochester Hills, Ml. 48309, U.S.A. Phone: +1 888 733 5862. Fax: +1 248 852 7122 www.lumaresources.com